

Northey Avenue

Cheam, Sutton, SM2 7HF

GUIDE PRICE £1,000,000 - £1,100,000 Offered with NO ONWARD CHAIN and being a real rarity to the market, this handsome detached bungalow will truly impress. Nestled in an immensely desirable location in South Cheam, Northey Avenue is a one-off home that offers extremely versatile accommodation. What also makes this house so special is the abundance of features and charm that run throughout, with the current owners having gone to great lengths to maintain the house, however there is plenty of scope to update to your own personal taste. Situated on what is one of the most coveted spots on the road, you'll be close to fantastic local schooling and transport links, so have the luxury of a quick school run, whilst getting into work on time. Great amenities are also close by, being in such a central position, yet being in such a guiet setting. So, with the location ticking all your boxes - how does the rest of the house stack up? Well, you'll be pleased to learn that this spacious home has the benefit of a modern kitchen and adjacent dining room overlooking your garden, with the benefit of a separate utility room. The main ground floor reception space is also stunning, being a large family/multipurpose room, perfect for all of the family to congregate in. Three generously sized bedrooms are wonderful places to catch up on a great night's sleep and are located over one wing of the property, with one easily being able to be used as a home office if needed, however there is even the potential to extend, subject to the relevant permissions. The master has the benefit of an en-suite, with a family bathroom serving the ground floor. Outside, this beautiful house has a large driveway to the front providing ample off-street parking leading to a double garage, and a there is a mature garden to the rear. You'll be spoilt for get-togethers with friends, whilst the kids go off and explore in the grounds.

GROUND FLOOR

























Porch

Hallway

Living Room 23' x 15'9 (7.01m x 4.80m)

Dining Room 15'9 x 9'10 (4.80m x 3.00m)

Kitchen 18'2 x 9'7 (5.54m x 2.92m)

Utility Room

Bedroom 16'1 x 12' maximum (4.90m x 3.66m maximum)

En-Suite 8'7 x 8' (2.62m x 2.44m)

Bedroom 14'5 x 11'1 maximum (4.39m x 3.38m maximum)

Bedroom 10'8 x 6'11 maximum (3.25m x 2.11m maximum)

Bathroom

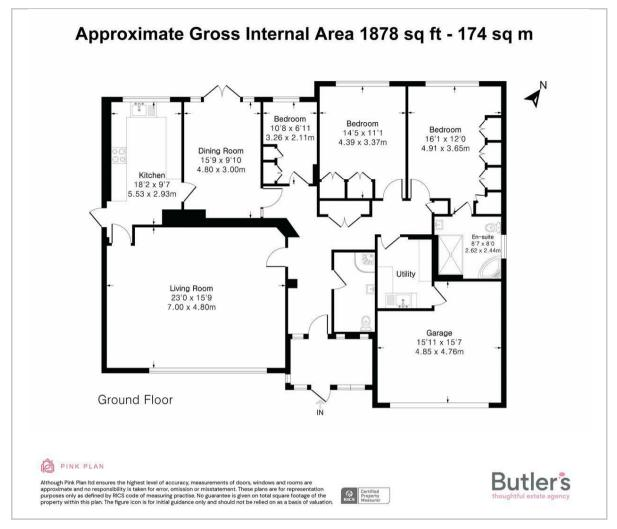
OUTSIDE

Driveway

Garage 15'11 x 15'7 maximum (4.85m x 4.75m maximum)

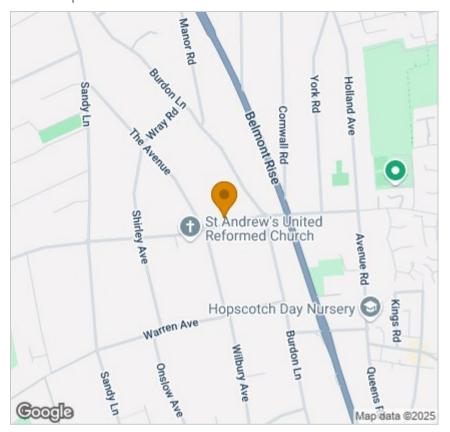
Rear Garden

Floor Plan Area Map

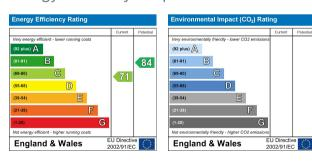


Viewing

Please contact our Butler's Sales Office on 020 39 170 160 if you wish to arrange a viewing appointment for this property or require further information.



Energy Efficiency Graph



These particulars, whilst believed to be accurate are set out as a general outline only for guidance and do not constitute any part of an offer or contract. Intending purchasers should not rely on them as statements of representation of fact, but must satisfy themselves by inspection or otherwise as to their accuracy. No person in this firms employment has the authority to make or give any representation or warranty in respect of the property.

18 Sutton Plaza, Sutton, Surrey, SM1 4FS

Tel: 020 39 170 160 Email: hello@butlershomes.co.uk butlershomes.co.uk